# The wider impact: long term effects on health, environment and development

- Ira Helfand, International Physicians for the Prevention of Nuclear War (IPPNW)
- Oslo, 4 March 2013



## Long-term and wider impact

- Impact of a nuclear weapons explosion on the environment, economy, and development
- The impact of the broader use of nuclear weapons: climate change and nuclear famine

# **Environmental impact**

- Impact will vary depending on the specific local conditions
- Widespread radioactive contamination affecting housing, food and water supplies
- Clean-up process will be extremely expensive and generate more radioactive waste

# **Economic Cost**


- Direct Property Damage \$50 500 Billion
- Trade Disruption \$100 200 Billion
- Indirect Costs \$300 –1,400 Billion (1.4 Trillion)
- Ongoing disruption of economic activity

Abt Associates 2003

# Impact on development

- Diversion of funds from development to emergency relief and reconstruction
- Refugees from attack zone would cause economic and social instability
- Disproportionate long-term affects on poor and vulnerable populations such as women and children

# The specific impact of a regional nuclear war



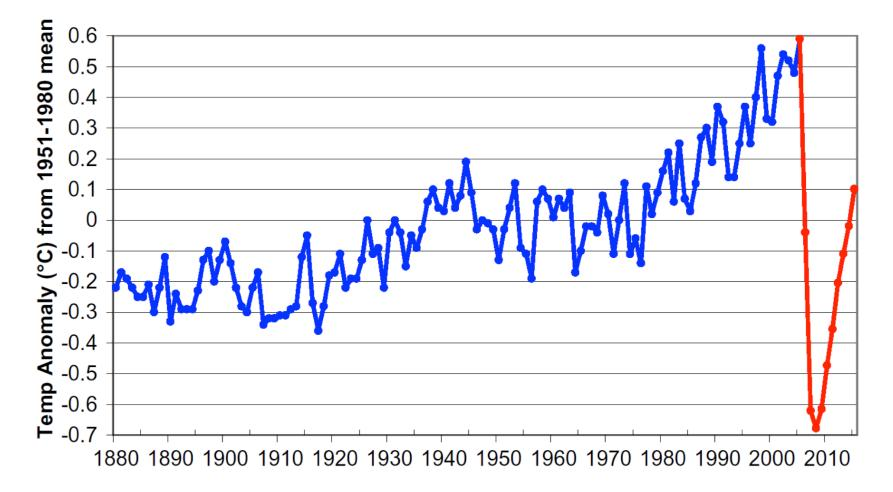
### The dangers of nuclear weapons today Nuclear war in South Asia

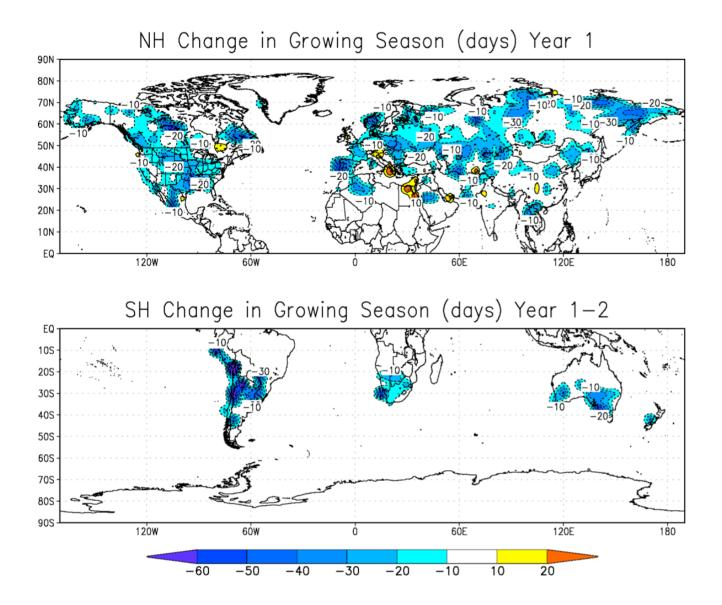
- 100 Hiroshima sized nuclear weapons used against urban targets
- 20 million deaths in major cities in India and Pakistan
- Radioactive contamination throughout the region
- Global climate distruption from smoke and soot

### Climate Disruption from Limited Nuclear War

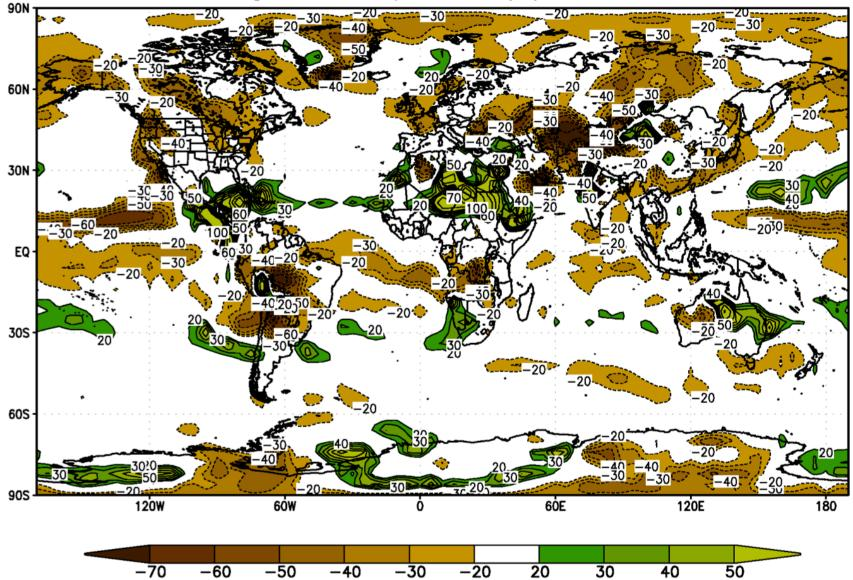
- Nuclear explosions burn large areas of cities that are attacked
- 5 million tons of soot lofted high into the atmosphere absorbs incoming sunlight
- Large, rapid drop in surface temperature —1.3 degrees C.

#### GISS Global Average Temperature Anomaly + 5 Tg smoke in 2006





#### Change in Precipitation (%) JJA Year 1

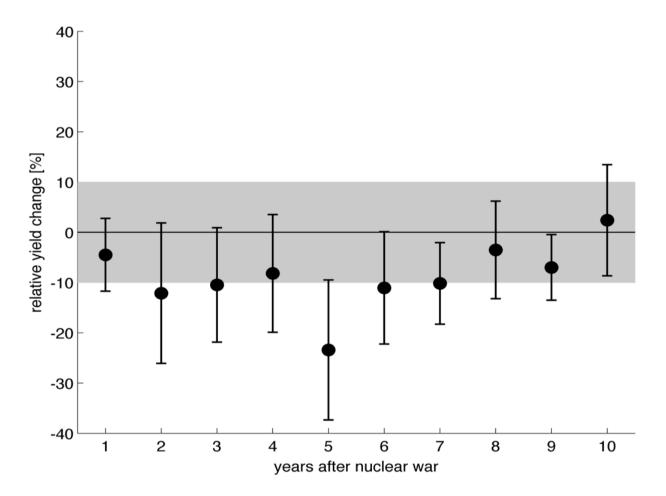


40

-60

-40

#### Per Cent Decline in US Corn Production over Time



#### **Decline in Chinese Rice Production Over Time**

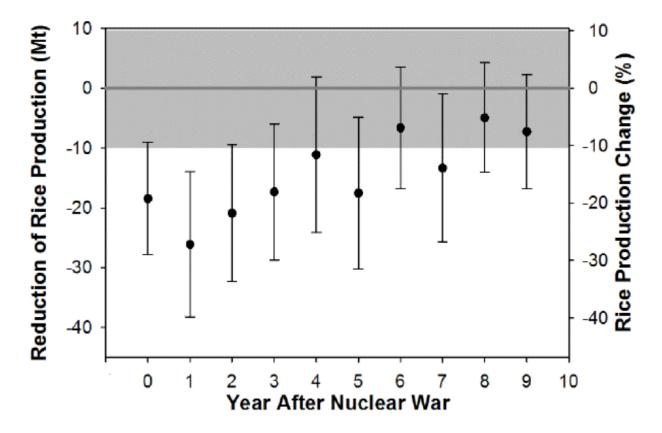
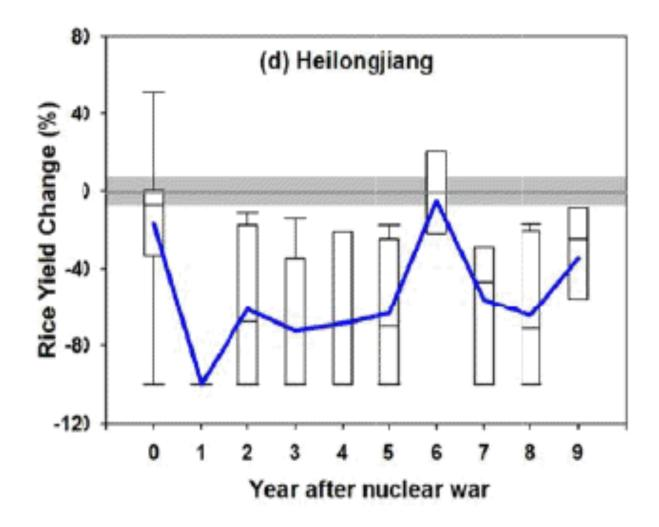


Figure 5: Reduction of rice production with whiskers showing one standard deviation for each nuclear war year. The gray area shows  $\pm 1$  standard deviation from the control runs, illustrating the effect of interannual weather variations.








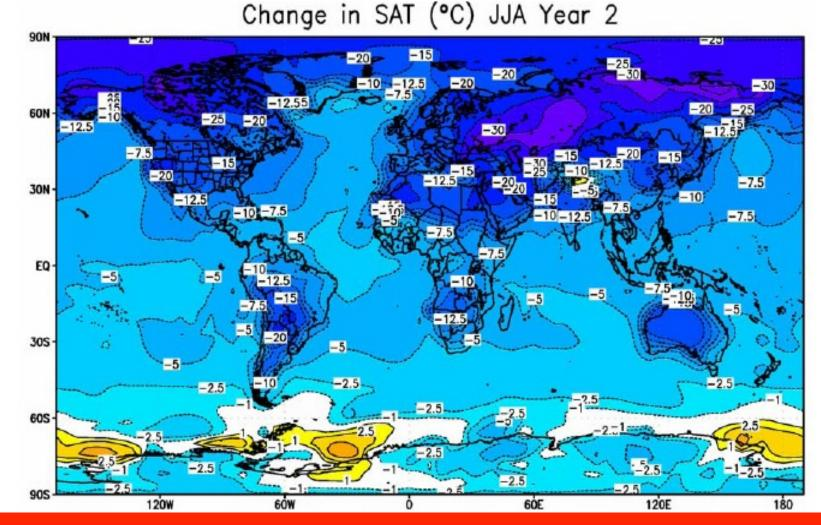
### Chronic Malnutrition Today 870 Million People



### 1 billion dead from starvation alone?



### Surface Air Temperatures 2 years after 150 million tons of smoke enters



 This is not the future that must be, but it is the future that will be, if we do not eliminate nuclear weapons